

PRODUCT DESIGN IN THE EXPERIENCE ECONOMY

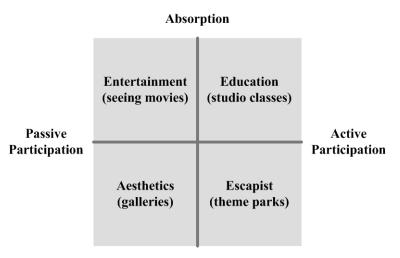
ABSTRACT:

This poster introduces product design in the same sense as *The Experience Economy* (Pine II and Gilmore 1999). This trend advocates that consumers like to pay more for a pleasurable experience above and beyond a better product or service. In this research, experience is defined as a user's thematic engagement with a product in distinction from that with the utility of the product. This study demonstrates that industrial products are able to provide an interesting event or activity for users to participate in.

Figure 1 shows *The Experience Realms* (Pine II and Gilmore 1999) that specify four types of experience: entertainment, education, aesthetics and escapist. For example, seeing a movie is an entertaining experience while having fun in a theme park activates an escapist experience. This model helps guide designers to enable different types of experience based on different user interaction.

Figure 2 shows six products that enable user experience. Both existing and conceptual designs as well as electric and non-electric products are shown. It indicates that experience design is applicable to industrial products. For example, if there is a fake but adorable small fish in a filtered

water pitcher, the user is more likely to refill it to keep the fish looking alive. The user might feel like s/he is saving a fish and caring for it.



Immersion Figure 1: The experience realms (Pine II and Gilmore 1999).

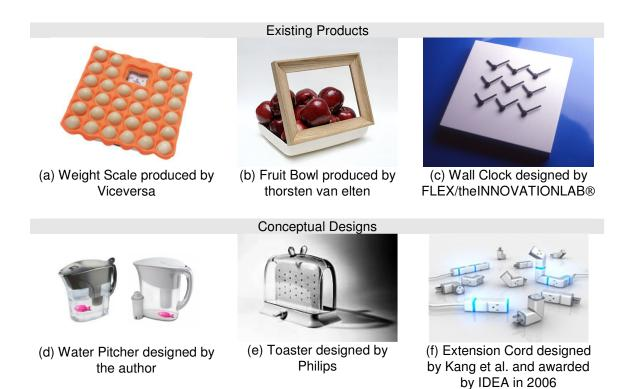


Figure 2: Products and designs that enable user experience.

Table 1 shows the relationships between product properties and the contexts of experience. This finding is based on literature review and the author's inspection on product samples mentioned above. This table inspires designers to design products for enabling thematic experiences. For example, in terms of theatrics, audiences' experience can be enhanced by a stage and its corresponding props.

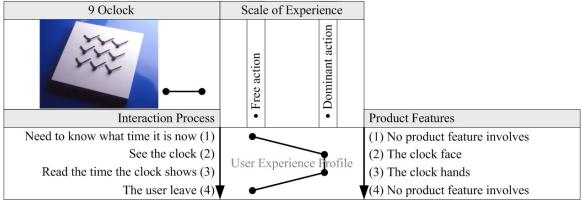
Product Properties	Contexts of Experience
Interaction	Event
Function	Stage
Parts, appearance	Prop(s)
Non-functional output	Souvenir
(Assigned by designers)	Theme
Main purpose or function	Central activity
Periodical use	Individual activity
Free action	Dominant action

Table 1: The relationships between product properties and the contexts of experience.

Figure 3 shows the descriptive framework of user experience. It can be applied in several ways for several purposes. For example, figure 3(a) illustrates a user has little or no thematic experience with a regular clock. Thus, it indicates a potential opportunity for experience design. Figure 3(b) illustrates a user has visual experience with an "experience clock". Figure 3(c) illustrates the comparison between (a) and (b). Figure 4 illustrates the comparison of experiences, taking a regular toaster and an "experience toaster" as examples. Last, figure 5 shows the procedural framework for concept generation of experience design and two examples. It provides a simplified way to support designers to turn regular products into experience designs.

	Scale of Experience		Regular Clock
	Free action	Dominant action	
Interaction Process	•	•	Product Features
Need to know what time it is now (1)	•		(1) No product feature involves
See the clock (2)	User Experience Profile		(2) The clock face
Read the time the clock shows (3)			(3) The clock hands
The user leave (4)	•		(4) No product feature involves

(a) A user's experience with a regular clock.



(b) A user's experience with an experience clock.

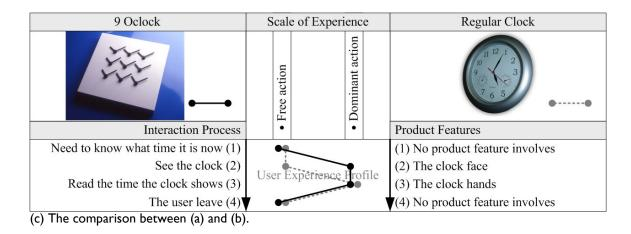
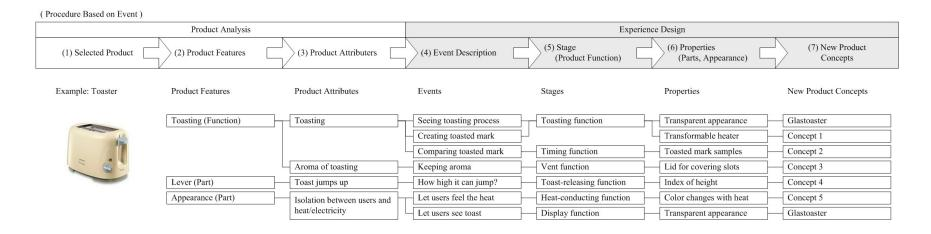


Figure 3: The descriptive framework of user experience.

Regular Toaster	Scale of Experience Glastoaster
	1 None 2 3 3 6 6
Product Features	
No product feature involves (1) The slot for holding toast (2)	User Experience Profile (1) Need to use toaster (2) Put toast into the slot
The control button (3)	(4) Set the toasting degree
The lever or switch (4)	(3) Start to toast
Toasting process (5)	(5) Wait for toasting
The toast jumps up with beep (6)	(6) Notice it is done
The slot for holding toast (7)	(7) Pick up the toast
No product feature involves (8)	(8) The user leave

Figure 4: The comparison of experiences, taking a regular toaster and an "experience toaster" as examples.



(Procedure Based on Theme)

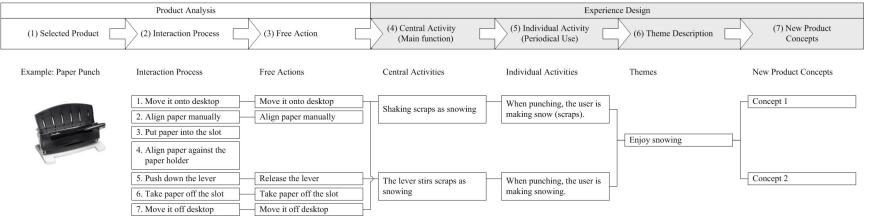


Figure 5: The procedural framework for concept generation of experience design and two examples.